

Sirindhorn International Institute of Technology Thammasat University

School of Information, Computer and Communication Technology

ECS315 2019/1 Part VI Dr. Prapun

12 Limiting Theorems

12.1 Law of Large Numbers (LLN)

Definition 12.1. Let X_1, X_2, \ldots, X_n be a collection of random variables with a common mean $\mathbb{E}[X_i] = m$ for all i. In practice, since we do not know m, we use the numerical average, or sample mean,

$$M_n = \frac{1}{n} \sum_{i=1}^n X_i$$

in place of the true, but unknown value, m.

Q: Can this procedure of using M_n as an estimate of m be justified in some sense?

A: This can be done via the law of large number.

12.2. The law of large number basically says that if you have a sequence of i.d. random variables X_1, X_2, \ldots Then the sample means $M_n = \frac{1}{n} \sum_{i=1}^n X_i$ will converge to the actual mean as $n \to \infty$ ∞ .

12.3. LLN is easy to see via the property of variance. Note that
$$\mathbb{E}[M_n] = \mathbb{E}\left[\frac{1}{n}\sum_{i=1}^n X_i\right] = \frac{1}{n}\sum_{i=1}^n \mathbb{E}X_i = m$$
 and
$$\operatorname{Var}[M_n] = \operatorname{Var}\left[\frac{1}{n}\sum_{i=1}^n X_i\right] = \frac{1}{n^2}\sum_{i=1}^n \operatorname{Var}X_i = \frac{1}{n}\sigma^2, \qquad (36)$$

$$\operatorname{Var}[a \times +b] = a^2 \operatorname{Var} \times \left[\frac{1}{n}\right]^2 \operatorname{Var}\left[\frac{210}{n^2}\right]^2 \operatorname{Var}\left[\frac{2}{n^2}\right]^2 \operatorname{Var}\left[\frac{2}{n^2}\right$$

$$Va \cdot \left[\begin{array}{c} \times + \Upsilon + 2 \end{array} \right] = IE \left[\left(\begin{array}{c} W - IEW \right)^2 \right] = IE \left[\left(\begin{array}{c} X - IEX \right) + \left(\begin{array}{c} Y - IEY \right) + \left(\begin{array}{c} 2 - IEZ \right) \end{array} \right]^2 \right]$$

$$Remarks: = IE \left[\begin{array}{c} D_1^2 + D_2^2 + D_3^2 + 2D_1D_3 + 2D_2D_3 \end{array} \right]$$

$$= Va \cdot \left[\begin{array}{c} \times + Y + 2 \\ \times + Y + 2 \end{array} \right] = IE \left[\left(\begin{array}{c} X - IEX \right) + \left(\begin{array}{c} Y - IEY \right) + \left(\begin{array}{c} 2 - IEZ \right) \end{array} \right]^2 \right]$$

$$Remarks: = IE \left[\begin{array}{c} D_1^2 + D_2^2 + D_3^2 + 2D_1D_3 + 2D_2D_3 \end{array} \right]$$

$$= Va \cdot \left[\begin{array}{c} \times + Y + D_2^2 + D_3^2 + 2D_1D_3 + 2D_2D_3 \end{array} \right]$$

$$= Va \cdot \left[\begin{array}{c} \times + Y + D_2^2 + D_3^2 + 2D_2D_3 + 2D_2D_3 \end{array} \right]$$

$$(a) \text{ For (36) to hold, it is sufficient to have uncorrelated } X_i \text{ 's.}$$

(b) From (36), we also have

$$\sigma_{M_n} = \frac{1}{\sqrt{n}}\sigma. \tag{37}$$

In words, "when uncorrelated (or independent) random variables each having the same distribution are averaged together, the standard deviation is reduced according to the square root law." [21, p 142].

Exercise 12.4 (F2011). Consider i.i.d. random variables X_1, X_2, \ldots, X_{10} . Define the sample mean M by

$$M = \frac{1}{10} \sum_{k=1}^{10} X_k.$$

Let

$$V_1 = \frac{1}{10} \sum_{k=1}^{10} (X_k - \mathbb{E}[X_k])^2.$$

and

$$V_2 = \frac{1}{10} \sum_{j=1}^{10} (X_j - M)^2.$$

Suppose $\mathbb{E}[X_k] = 1$ and $Var[X_k] = 2$.

- (a) Find $\mathbb{E}[M]$.
- (b) Find Var[M].
- (c) Find $\mathbb{E}[V_1]$.
- (d*) Find $\mathbb{E}[V_2]$.

12.5. In 1.21 and 1.23, we stated an application of LLN. Back then, we have a sequence of independent repeated trials of an experiment.

Let A be the event of interest. Let a Bernoulli RV X_k indicate whether the event A happens in the kth trial. Then, the X_k are i.i.d. with

$$\mathbb{E}X_k = 1 \times P(A) + 0 \times (1 - P(A)) = P(A).$$

Note also that $\sum_{k=1}^{n} X_k$ is the same as N(A, n) defined in Definition 1.22. Both of them count the number of trials in which A occurs. Therefore, the sample mean

$$M_n = \frac{1}{n} \sum_{k=1}^{n} X_k = \frac{N(A, n)}{n}$$

is the same as the *relative frequency* of event A.

By LLN, we can now conclude that M_n will converge to $\mathbb{E}X_k = P(A)$ as $n \to \infty$. The same result was stated without proof in 1.23.

Example 12.6. Back to Example 1.19.

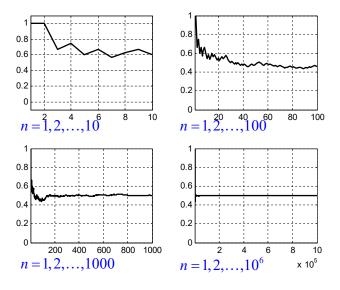


Figure 41: If a fair coin is flipped a large number of times, the proportion of heads will tend to get closer to 1/2 as the number of tosses increases.

12.2 Central Limit Theorem (CLT)

In practice, there are many random variables that arise as a sum of many other random variables. In this section, we consider the sum

$$S_n = \sum_{i=1}^n X_i \tag{38}$$

where the X_i are i.i.d. with common mean m and common variance σ^2 .

• Note that when we talk about X_i being i.i.d., the definition is that they are independent and identically distributed. It is then convenient to talk about a random variable X which shares the same distribution (pdf/pmf) with these X_i . This allow us to write

$$X_i \stackrel{\text{i.i.d.}}{\sim} X,$$
 (39)

which is much more compact than saying that the X_i are i.i.d. with the same distribution (pdf/pmf) as X. Moreover, we can also use $\mathbb{E}X$ and σ_X^2 for the common expected value and variance of the X_i .

Q: How does S_n behave?

In the previous section, we consider the sample mean of identically distributed random variables. More specifically, we consider the random variable $M_n = \frac{1}{n}S_n$. We found that M_n will converge to m as n increases to ∞ . Here, we don't want to rescale the sum S_n by the factor $\frac{1}{n}$.

12.7 (Approximation of densities and pmfs using the CLT). The actual statement of the CLT is a bit difficult to state. So, we first give you the interpretation/insight from CLT which is very easy to remember and use:

For n large enough, we can approximate S_n by a Gaussian random variable with the same mean and variance as

Start random variable with the same mean and variable
$$S_{n}.$$

$$\text{IE}[S_{n}] = \text{IE}[\hat{Z} \times_{i}] = \hat{Z} \text{IE} \times_{i} = nm$$

$$\text{Var}[S_{n}] = \text{Var}[\hat{Z} \times_{i}] = \hat{Z} \text{Var} \times_{i} = \hat{Z} \sigma^{2} = n\sigma^{2}$$

$$\text{Xi are independent}$$

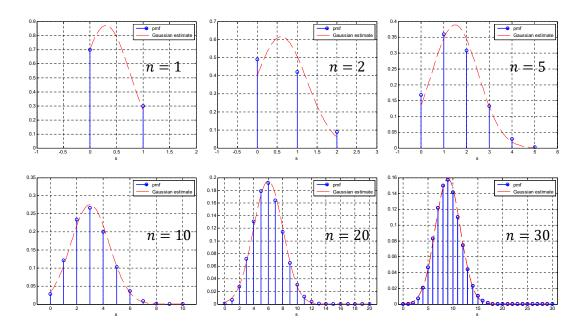


Figure 42: Gaussian approximation of the sum of i.i.d. Bernoulli random variables. The stem plots show the pmf of the sum $S_n = \sum_{k=1}^n X_k$ where X_1, X_2, \ldots are i.i.d. Bernoulli(0.3) random variables.

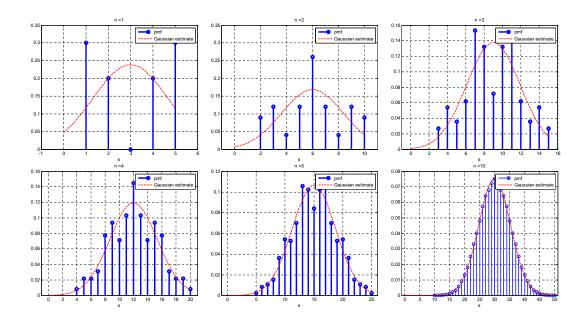


Figure 43: Gaussian approximation of the sum of i.i.d. discrete random variables. The stem plots show the pmf of the sum $S_n = \sum_{k=1}^n X_k$.

Note that the mean and variance of S_n is nm and $n\sigma^2$, respectively. Hence, for n large enough we can approximate S_n by $\mathcal{N}(nm, n\sigma^2)$. In particular,

(a)
$$\overline{F_{S_n}(s)} \approx \Phi\left(\frac{s-nm}{\sigma\sqrt{n}}\right)$$
.

(b) If the X_i are continuous random variable, then

$$f_{S_n}(s) pprox rac{1}{\sqrt{2\pi}\sigma\sqrt{n}} e^{-rac{1}{2}\left(rac{s-nm}{\sigma\sqrt{n}}
ight)^2}.$$

(c) If the X_i are integer-valued, then

$$P[S_n = k] = P\left[k - \frac{1}{2} < S_n \le k + \frac{1}{2}\right] \approx \frac{1}{\sqrt{2\pi}\sigma\sqrt{n}}e^{-\frac{1}{2}\left(\frac{k - nm}{\sigma\sqrt{n}}\right)^2}.$$
[9, eq (5.14), p. 213].

The approximation is best for k near nm [9, p. 211].

Example 12.8. Approximation for Binomial Distribution: For $X \sim \mathcal{B}(n, p)$, when n is large, binomial distribution becomes difficult to compute directly because of the need to calculate factorial terms.

(a) When p is not close to either 0 or 1 so that the variance is also large, we can use CLT to approximate

$$P[X = k] \approx \frac{1}{\sqrt{2\pi \operatorname{Var} X}} e^{-\frac{(k - \mathbb{E}X)^2}{2\operatorname{Var} X}}$$
(40)

$$= \frac{1}{\sqrt{2\pi np (1-p)}} e^{-\frac{(k-np)^2}{2np(1-p)}}.$$
 (41)

This is called Laplace approximation to the Binomial distribution [25, p. 282].

- (b) When p is small, the binomial distribution can be approximated by $\mathcal{P}(np)$ as discussed in 8.56.
- (c) If p is very close to 1, then n-X will behave approximately Poisson.

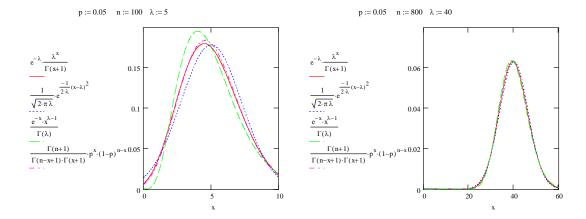


Figure 44: Gaussian approximation to Binomial, Poisson distribution, and Gamma distribution.

Exercise 12.9 (F2011). Continue from Exercise 6.59. The stronger person (Kakashi) should win the competition if n is very large. (By the law of large numbers, the proportion of fights that Kakashi wins should be close to 55%.) However, because the results are random and n cannot be very large, we cannot guarantee that Kakashi will win. However, it may be good enough if the probability that Kakashi wins the competition is greater than 0.85.

We want to find the minimal value of n such that the probability that Kakashi wins the competition is greater than 0.85.

Let N be the number of fights that Kakashi wins among the n fights. Then, we need

$$P\left[N > \frac{n}{2}\right] \ge 0.85. \tag{42}$$

Use the central limit theorem and Table 3.1 or Table 3.2 from [Yates and Goodman] to approximate the minimal value of n such that (42) is satisfied.